

## Free School Meals Application



1. This is the first page you will see. The first question to answer is about your family income

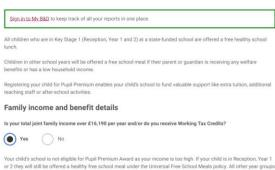


2. Once you have answews this then you will need to tick the benefits that you receive from the list below. You can select more than 1 response if you get more than 1 benefit!



3. Unfortunatly if you have a family income of over 16,190 per year then you will not be eligible for free school meals.

## Pupil Premium registration (Free School Meals)

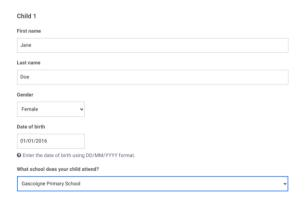


Your child's school is not eligible for Pupil Premium Award as your income is too high. If your child is in Reception, Year 1 or 2 they will still be offered a healthy free school meal under the Universal Free School Meals policy. All other year group will be required to pay for any meals taken.

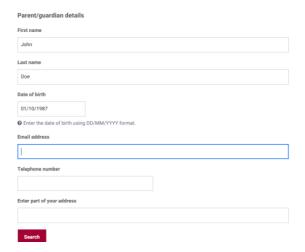
4. The next stage will be to say how many children you have.



5. Following this you will need to fill out the information for your children. You will also be asked which school your child is attending.



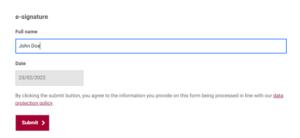
6. You will then need to enter your details including your email address and phone number. You will also need to enter you postal address.



7. The form will then ask if you have made a claim for Housing Benefit. The form will also need a copy of your National Insurance number (If you have been issued with one).



8. You will then need to agree to the declaraton above by ticking the boxes.



9. The final step will be to sign (with an e-signature) and then submit. Once submitted you will be contacted for the next steps.